
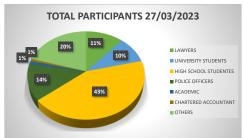
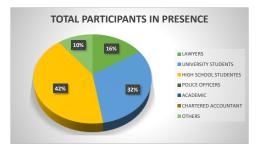

LESSON 13 - 27/03/2023

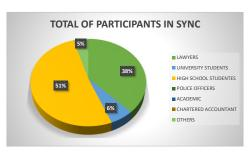




TOTAL	19
TOTAL PARTICIPANTS IN P	DECENCE
	RESENCE
LAWYERS	3
UNIVERSITY STUDENTS	6
HIGH SCHOOL STUDENTES	8
POLICE OFFICERS	0
ACADEMIC	0
CHARTERED ACCOUNTANT	0
OTHERS	2





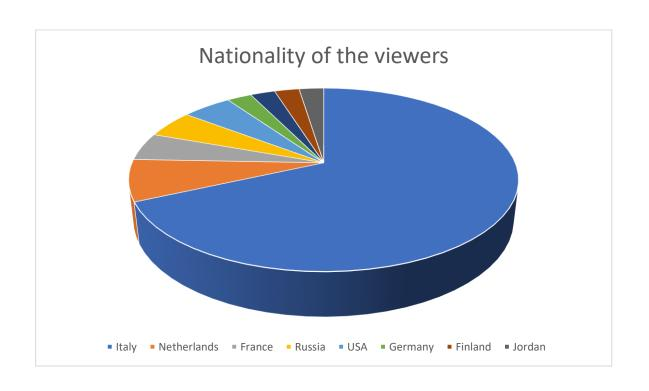


TOTAL	161
TOTAL PARTICIPANTS A	ISYNC
LAWYERS	0
UNIVERSITY STUDENTS	14
HIGH SCHOOL STUDENTES	64
POLICE OFFICERS	33
ACADEMIC	3
CHARTERED ACCOUNTANT	2
OTHERS	45



27 March – Website

Para	Acquisizione		
Paese	Utenti ↓	Nuovi utenti	Sessioni
	41 % del totale: 100,00% (41)	17 % del totale: 100,00% (17)	50 % del totale: 100,00% (50)
1. Italy	28 (68,29%)	7 (41,18%)	37 (74,00%)
2. Netherlands	3 (7,32%)	3 (17,65%)	3 (6,00%)
3. France	2 (4,88%)	2 (11,76%)	2 (4,00%)
4. Russia	2 (4,88%)	1 (5,88%)	2 (4,00%)
5. United States	2 (4,88%)	1 (5,88%)	2 (4,00%)
6. Germany	1 (2,44%)	1 (5,88%)	1 (2,00%)
7. Espain	1 (2,44%)	0 (0,00%)	1 (2,00%)
8. Hinland	1 (2,44%)	1 (5,88%)	1 (2,00%)
9. 🔼 Jordan	1 (2,44%)	1 (5,88%)	1 (2,00%)



27 March – Social Networks

INSTAGRAM		
Reach accounts	Interactions	Total followers
642 (+322%)	63 (+215%)	259 (+3,1%)

TWITTER			
Impressions	Profile visitors	Shared links	Posts visitors
31	0	0	0

LINKEDIN	
Visualizations	Impressions
105	6

FACEBOOK	
Post	Like
1	8

